

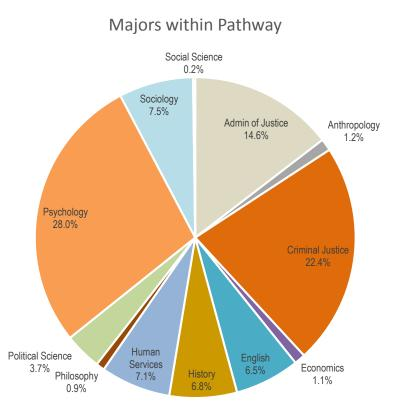
Presented by Yvonne Armendariz

November 13, 2018

FALL 2018 STUDENT DEMOGRAPHICS

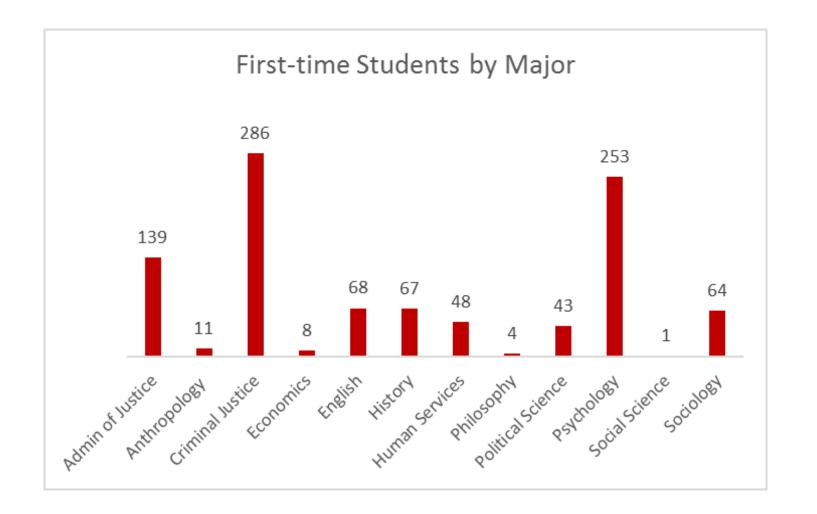
• 4,233 students in Pathway

Bakersfield College	College Fall		
	#	%	
Student Type			
First-time Student	992	23.4%	
Continuing Student	2,037	48.1%	
Returning Student	934	22.1%	
Special Admit	270	6.4%	
Students in Pathway	4,233		
Gender			
Female	2,580	60.9%	
Male	1,588	37.5%	
Not Reported	65	1.5%	



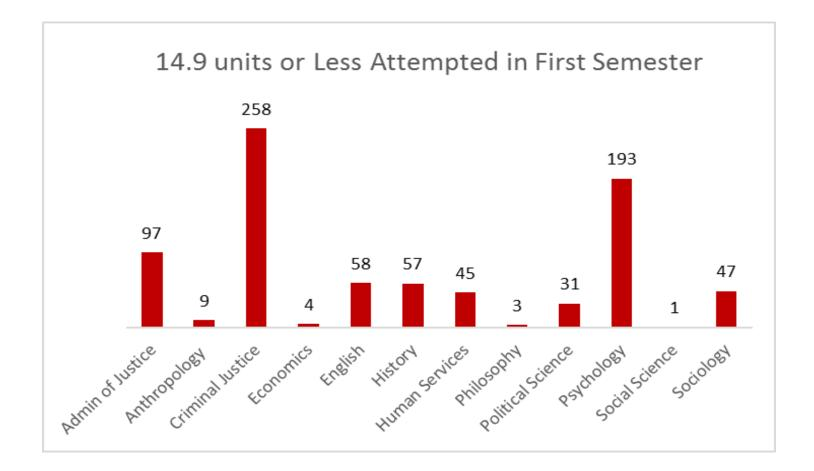


STUDENTS BY MAJOR (F'18)



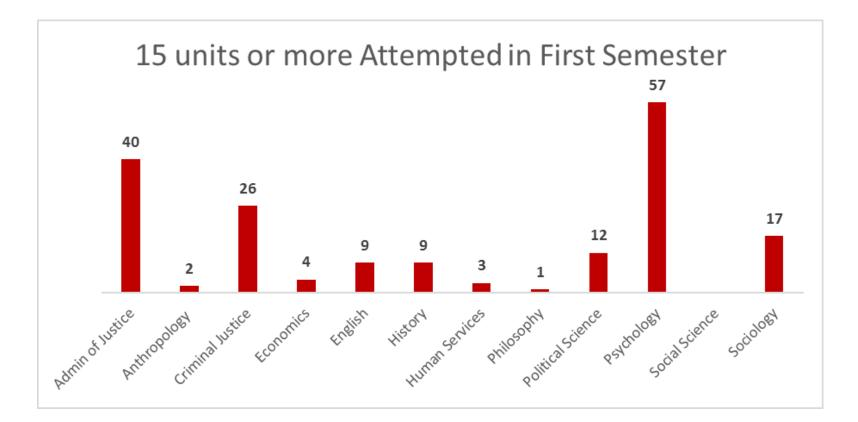


14.9 UNITS OR LESS ATTEMPTED IN FIRST SEMESTER (F'18)

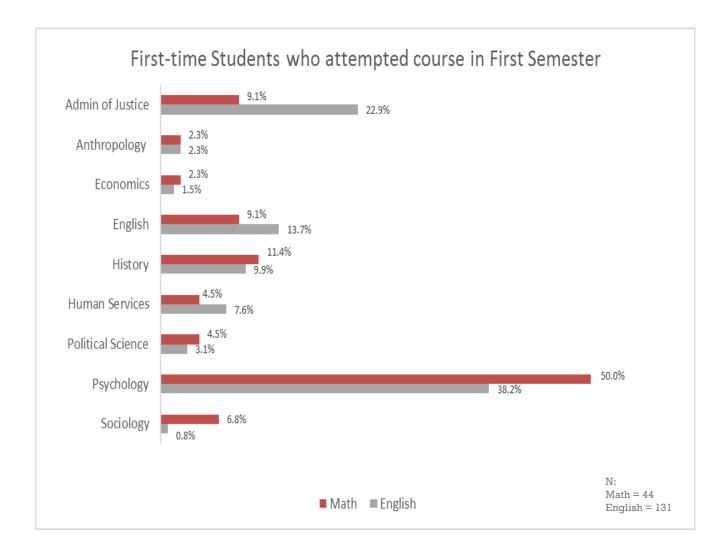




15 UNITS OR MORE ATTEMPTED IN FIRST SEMESTER (F'18)







MATH/ENGLISH ATTEMPTED IN FIRST TERM (F'18)

First-time Students who are currently enrolled and either Math or English (or both) in their first semester (Fall 2018) at Bakersfield College.



Awards by Subject - 5 Year Trend									
	2	013-14	2014-15	2015-16	2016-17	2017-18	5 yr total	5 yr Tend	
Admin of Justice									
	AS-T		5	23	37	64	129		
Anthropology			_	_	_	_			
	АА АА-Т		5	3 2	3	2	13 11		
Criminal Justice									
	AA	51	47	39	49	62	248	••••	
	AS-T				1		1		
Economics	AA	6	8	4	1	2	21	-	
	AS-T	0	•	4	1	7	13		
English									
	AA	11	10	10	8	6	45		
	AS-T		2	3	9	22	36		
History	AA	23	12	14	12	5	66		
	AA-T	25	5	7	21	28	61		
	Cert		1				1		
Human Services									
	AA AS	15 7	21 6	20 7	23	30 3			
	Cert	11	22	30	11	19			
Philosophy									
	АА АА-Т	6	3	6	2	6 3	23 3	\sim	
Political Science									
AA: Political Sci-Dom				1			1		
AA: Political Sci-Inter AA: Polit	rnl Relation ical Science	2 15	5	1	2	1	4 24	~	
	AA-T		5	8	24	19	56		
Psychology									
	АА АА-Т	32 47	23 63	15 82	10 91	6 133	86 416		
	Cert	47	05	62	91	192	416		
Social Science									
							0		
Sociology									
	АА АА-Т	9 13	3 17	5 10	28	46	17 114	~	

AWARDS BY MAJOR

Top 5 Majors awarded:

- 1) Psychology (N=503)
- 2) Criminal Justice (N=249)
- 3) Human Services (N=231)
- 4) Sociology (N=131)
- 5) History (N=128)

