Assessment Update Fall 17

Ensuring Student Learning at BC

ASSESSMENT AT BC

- Goals
- SLO assessments
- PLO assessments
- ILO/GELO assessments
- Future of Assessment

GOALS FOR ASSESSMENT AT BC GOAL 1:

a: Ensure clear, thorough, measurable and levelappropriate SLO's, PLO's, AUO's are developed, mapped and assessed on a regular basis.

- b: Assist in utilization of results of assessments for continuous improvement in student learning.
- c: Provide faculty with tools needed to achieve competency in student learning assessment process.

GOALS FOR ASSESSMENT AT BC GOAL #2:

Broadly communicate the results of all assessment and evaluation activities for shared understanding and for sustained, substantive, and collegial dialogue about our strengths and weaknesses, setting appropriate priorities, student outcomes, and continuous improvement of student learning and achievement.



Outcome Assessment Report							
Department:	Comm	unication					
		COMM B1, B4 and B8					
		(Courses that meet the Oral Communication Requirement)					
		COMM B1: Public Speaking					
		COMM B4: Persuasion					
Course Title and Number:		COMM B8: Small Group Communication					
Date of Assessment:		2/26/16					
Date of Previous Assessment for this OutCome:		or this OutCome:	2015				
	learning (Dutcome Assessed	d: Specify SLO#/PLO#/AUO#				

SLO 2: Develop, organize and support ideas with personal experience and cited research for informative and persuasive presentations.

PLO 1: Form and Present informative persuasive messages.

ALO 2: Communicate effectively in both written and oral forms.

Results

		Results				
Number of Students Exceeding Expectations	Number of Students Meeting Expectations	Number of Students that Do Not Fully Meet Expectations	Totals			
1	10	8	19			
5.26%	52.63%	42.11%	100.00%			
Total meeting or excee	ding outcome expectation	ons	11			
Percert meeting or exc	57.89%					
	based presentation videos for use to "improve teaching and learning"					
	from 10 different instructors across 24 different sections submitted their research based presentation videos for use to "improve teaching and learning" Of those, 20 videos (roughly 2 per instructor), were randomly chosen for normativ evaluation by peers. Only one of the 20 chosen was not viewable due to technical					
	issues.	,				
Assessment Plan:	A group of 7 instructors met to evaluate the video presentations.					
ASSESSMENT PIdIT.	2 of the videos were reviewed by 6 of the 7 reviewers as part of the training to evaluate.					
	10 videos were evaluat	ed by teams of 2 instruct	tors			

The Outcome Narrative

In the Fall Pilot of our SLO evaluation process 145 COMM B1, B4 and B8 students from 10 different instructors across 24 different sections submitted their researchbased presentation videos for use to "improve teaching and learning"

Of those, 20 videos (roughly 2 per instructor), were randomly chosen for normative evaluation by peers. Only one of the 20 chosen was not viewable due to technical issues.

A group of 7 instructors met to evaluate the video presentations.

Assessment Plan:

2 of the videos were reviewed by 6 of the 7 reviewers as part of the training to evaluate.

10 videos were evaluated by teams of 2 instructors

7 videos were evaluated by teams of 3 instructors

The totals of 6 areas were averaged to reach the above scores.

	For this SLO we looked at 6 different skillsets:				
Analysis and Plan for Improvement:	•Clearly Follows Basic Speech Structure (Introduction, Body,				
	Conclusion), 12 of 19 (63%) met this skill				
	• Chooses an organizational structure that is appropriate to the topic				
	and speaker's goals, 12 of 19 (63%) met this skill				
	 Incorporates personal experiences effectively, 10 of 19 (52%) met this skill 				
	•Incorporates cited research effectively, 11 of 19 (57%) met this skill				
	•Cites sources fully and clearly, 9 of 19 (47%) met this skill				
	•Cites sources conversationally, 9 of 19 (47%) met this skill				
	Our students skill development was far greater when it came to				
	organizing their speeches. The area where their skill development				
	suffered was source citation.				
	In our work for all three courses over the summer we added new				
	exercises to further SLO 2 skills.				
	In COMM B1 we completely overhauled the workbook so that it now				
	includes 21 activities to help develop SLO 2 skills, 5 of which are				
	specifically oral citation exercises.				
	In COMM B4 the instructors are piloting different activities to develop				
	best practices.				
	In COMM B8 we added several new activities related to SLO 2 to the				
	workbook.				

PLO ASSESSMENT – PROGRAM REVIEW DOCUMENT

Extraction of data for Program Review

Please do not insert data in this worksheet.

B. How did your outcomes assessment results inform your resource requests? The results should support and justify resource requests.

C. How do course level student learning outcomes align with program learning outcomes? Instructional programs can combine questions C and D for one response (SLO/PLO/ILO).

C. How did your outcomes assessment results during the past three years inform your resource requests? The results should support and justify resource requests for this year.

PLO ASSESSMENT EXAMPLE

- Biology Dept
 Assessment
 - Improvement Strategies
 - Outcomes

CRITICAL THINKING ILO ASSESSMENT EXAMPLE

- Assessment
- Results
- Improvement Plan

Referal Learning Colorana Brianshid Cologo

INSTITUTIONAL LEARNING OUTCOMES

BAKERSFIELD COLLEGE



Engage.

Engage productively in all levels of society — interpersonal, community, the state and nation, and the world.

Upon completion of a degree program at Bakersfield College, students will...

Demonstrate.

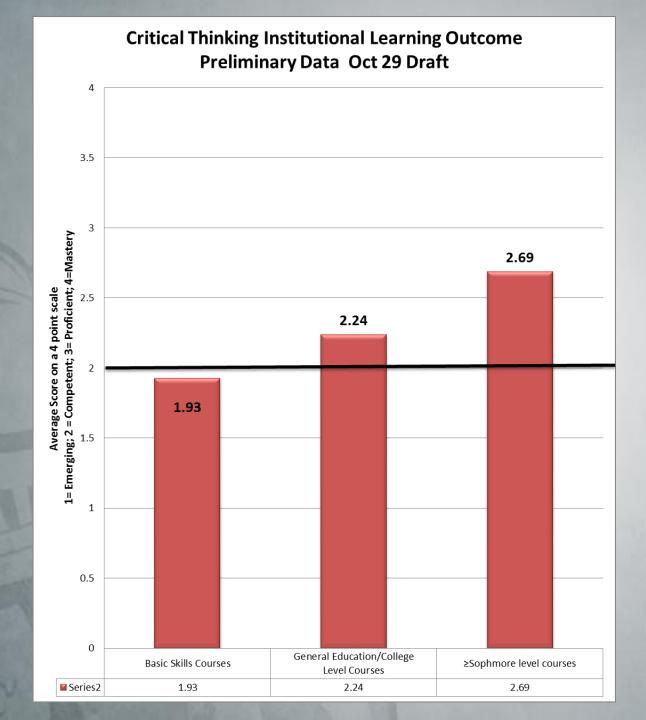
Demonstrate competency in a field of knowledge or with job-related skills.

Communicate.

Communicate effectively in both written and oral forms.

Think.

Think critically and evaluate sources and information for validity and usefulness.



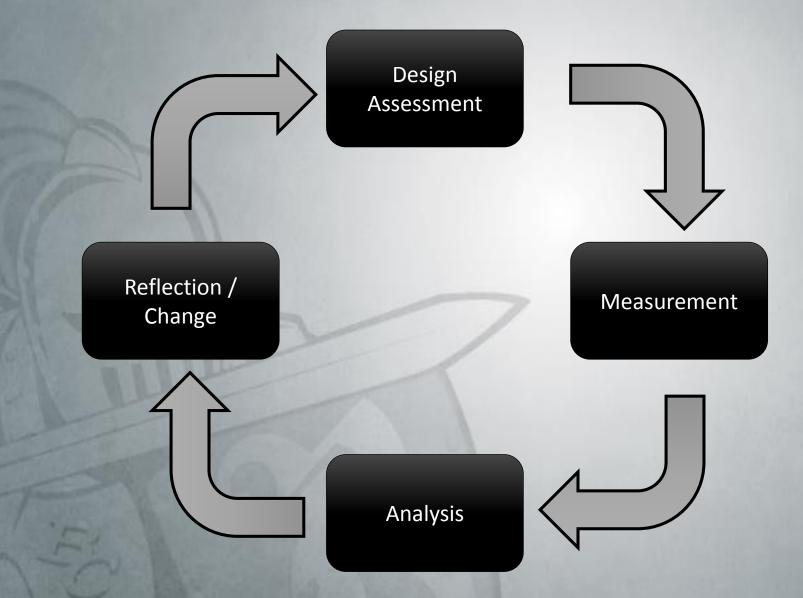
LOOKING AHEAD

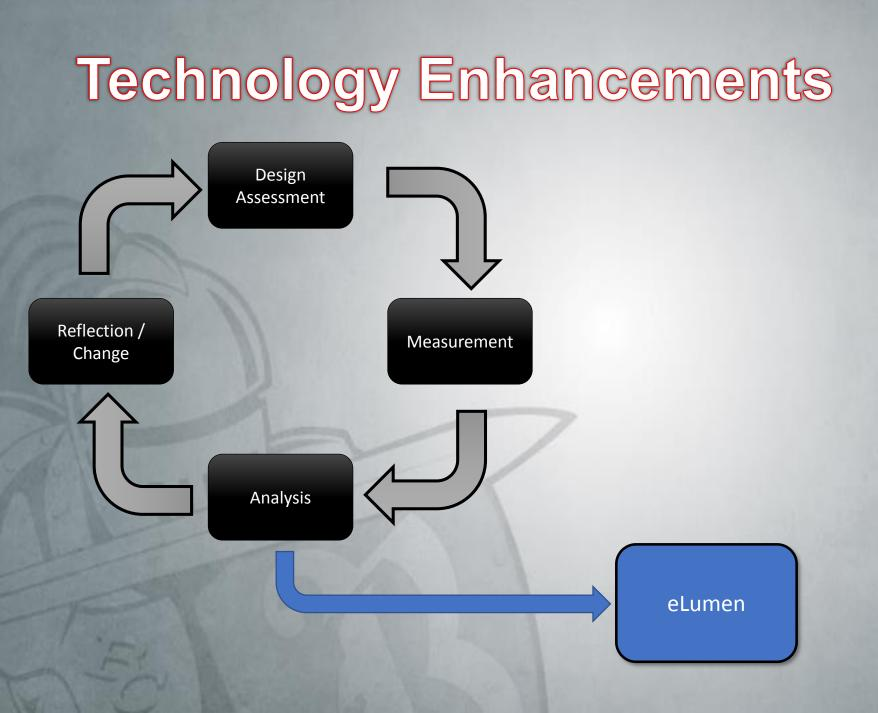
Future Plans...

1. Roll out of assessment training:

- a. Assessment Handbook
- b. Courses on writing SLO's
- c. Courses on developing assessment tools
- 2. Technology improvement to aid in:
 - a. Mapping and reporting of PLO and ILO results
 - b. Streamlining data collection process

Technology Enhancements





Technology Enhancements

