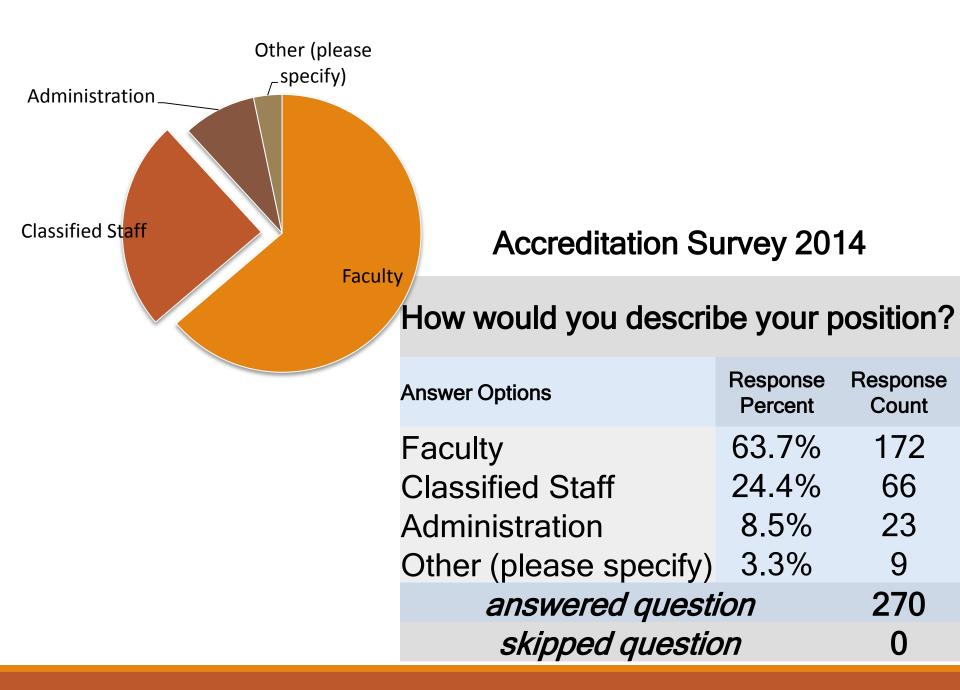
Bakersfield College Employee Accreditation Survey Results

DECEMBER 2014 UPDATED APRIL 27, 2015

BAKERSFIELD COLLEGE 1 9 1 3 - 2 0 1 3



How long have you worked for Bakersfield College?

| | Answer Options | | Response Percent | Response Count |
|--|---------------------------------------|---|-------------------|-------------------|
| | More than 20 years | 5 | 23.0% | 62 |
| | 16-20 years | | 13.7% | 37 |
| | 11-15 years | | 16.3% | 44 |
| | 6-10 years | | 18.1% | 49 |
| | 2-5 years | | 13.3% | 36 |
| | Less than 2 years | | 15.6% | 42 |
| | More than 20 | | answered question | 270 |
| Less than 2 | years 23% | | skipped question | 0 |
| years 16% 2-5 years 13% 6-10 years 18% 11- | 16-20 years 14% 15 years 16% | | | |

Are you a member of any college-wide committees or councils?

| Answer Options | Response Percent | Response Count |
|-------------------|-------------------------|-----------------------|
| Yes | 52.6% | 142 |
| No | 47.4% | 128 |
| answered question | | 270 |
| skipped questi | on | 0 |



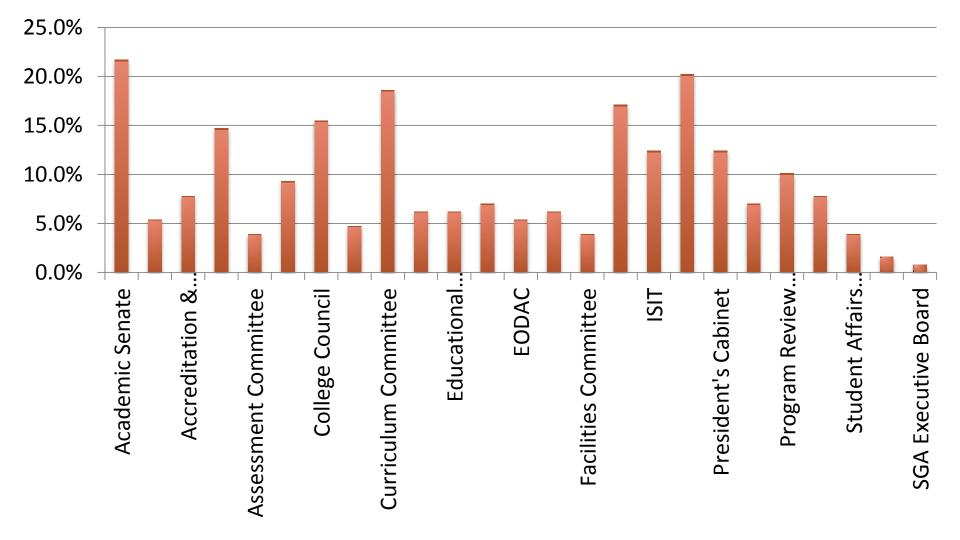
Where is your primary work location?

| Answer Options | | Response Percent | Response Count |
|---|------|---------------------|-------------------|
| Panorama campus | | 93.3% | 252 |
| Delano | | 5.2% | 14 |
| Online | | 1.5% | 4 |
| Other (please specify) | | | 3 |
| | answ | ered question | 270 |
| Online 2% Panorama campus 93% | skip | oped question | 0 |

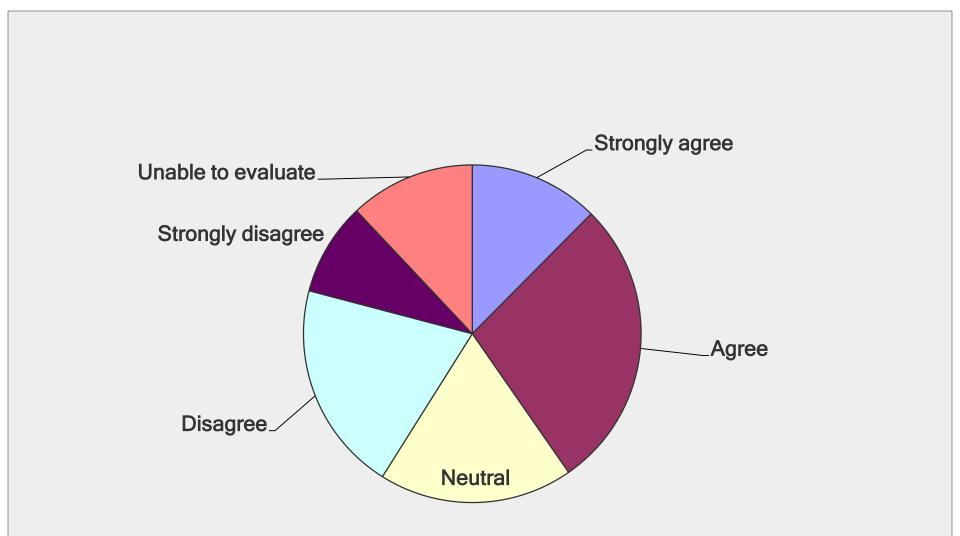
Please check all the committees you are currently serving on at BC.

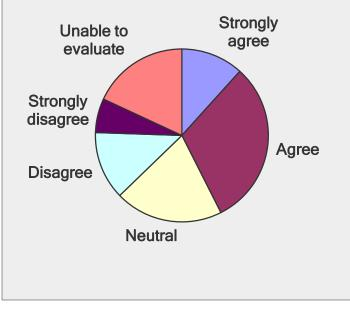
| Answer Options | Response Percent | Response Count |
|---|-------------------|----------------|
| Academic Senate | 21.7% | 28 |
| Academic Senate Executive Board | 5.4% | 7 |
| Accreditation & Institutional Quality Committee (AIQ) | 7.8% | 10 |
| Administrative Council | 14.7% | 19 |
| Assessment Committee | 3.9% | 5 |
| Budget Committee | 9.3% | 12 |
| College Council | 15.5% | 20 |
| Committee Chairs | 4.7% | 6 |
| Curriculum Committee | 18.6% | 24 |
| Data Coaches | 6.2% | 8 |
| Educational Administrators Council | 6.2% | 8 |
| Enrollment Management Committee | 7.0% | 9 |
| EODAC | 5.4% | 7 |
| Equivalency Committee | 6.2% | 8 |
| Facilities Committee | 3.9% | 5 |
| Faculty Chairs/Directors Council (FCDC) | 17.1% | 22 |
| ISIT | 12.4% | 16 |
| Making it Happen (MIH) | 20.2% | 26 |
| President's Cabinet | 12.4% | 16 |
| Professional Development Committee | 7.0% | 9 |
| Program Review Committee | 10.1% | 13 |
| Safety Advisory Committee | 7.8% | 10 |
| Student Affairs Leadership Team (SALT) | 3.9% | 5 |
| SGA | 1.6% | 2 |
| SGA Executive Board | 0.8% | 1 |
| Other (please specify) | | 37 |
| | answered question | |
| | skinned auestion | 1 |

Current Membership on College Committees



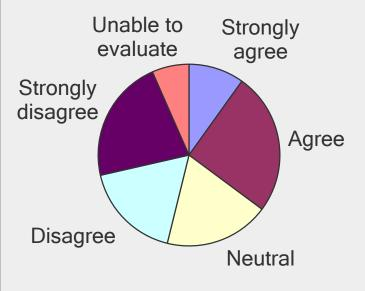
The KCCD Chancellor's Office provides effective and adequate district/system support to achieve BC's mission





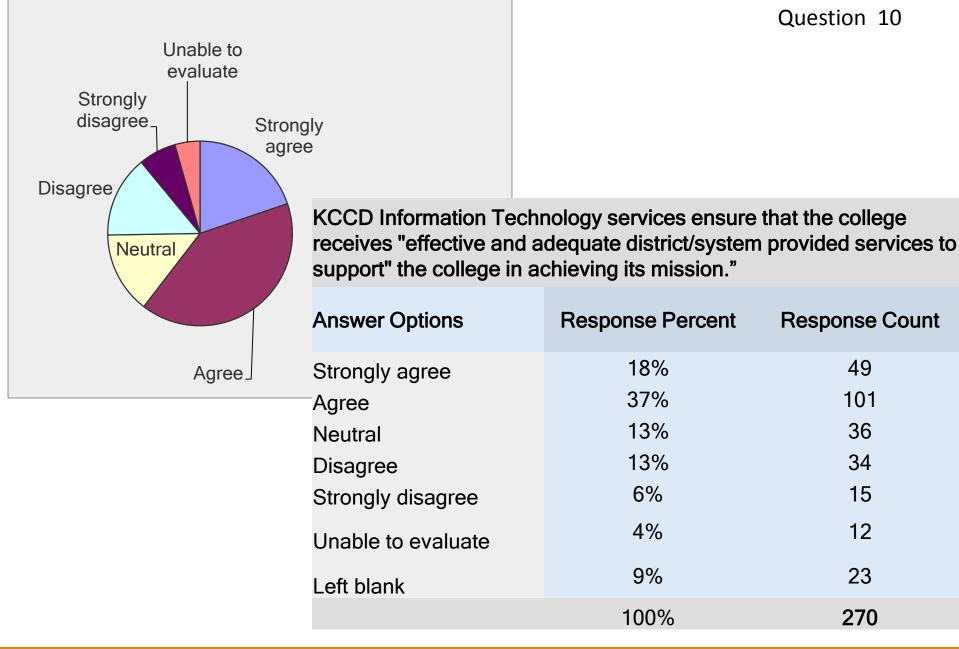
The KCCD Business Services office ensures that the college receives "effective and adequate district/system provided services to support" the college in achieving its mission.

| Answer Options | Response Percent | Response Count |
|--------------------|-----------------------|-------------------|
| Strongly agree | 11% | 29 |
| Agree | 29% | 77 |
| Neutral | 19% | 52 |
| -Disagree | 12% | 32 |
| Strongly disagree | 6% | 17 |
| Unable to evaluate | 17% | 45 |
| Left blank | 7% | 18 |
| | | |
| | 100% | 270 |

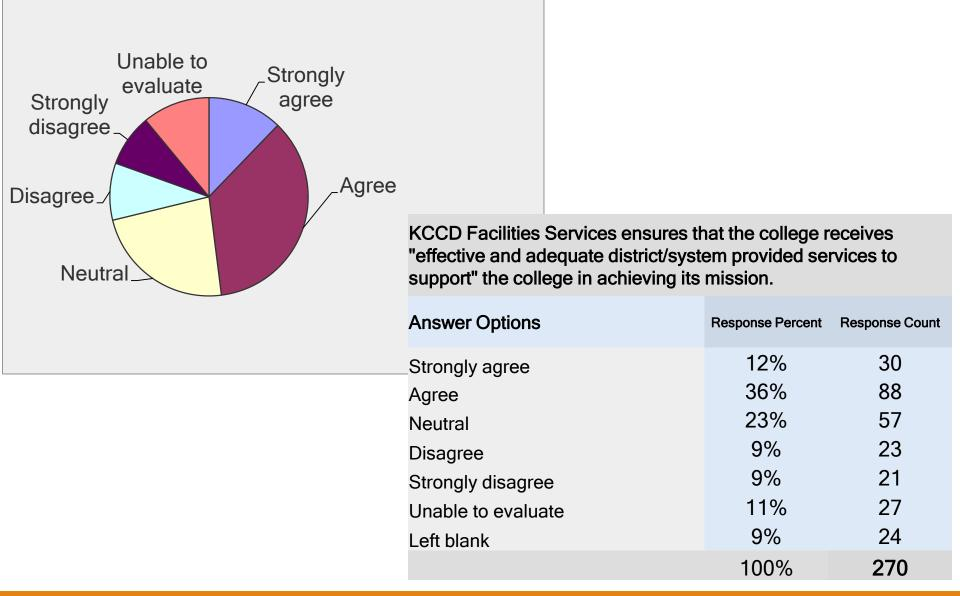


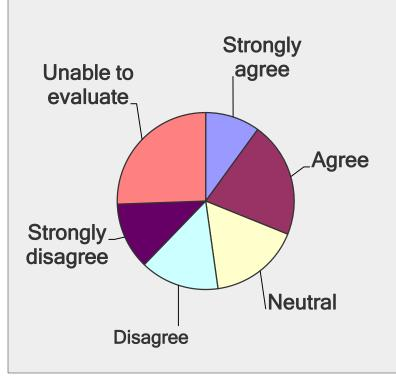
The KCCD Human Resources Services ensure that the college receives "effective and adequate district/system provided services to support" the college in achieving its mission.

| Answer Options | Response Percent | Response Count |
|--------------------|------------------|-------------------|
| Strongly agree | 9% | 24 |
| Agree | 23% | 63 |
| Neutral | 17% | 45 |
| Disagree | 16% | 44 |
| Strongly disagree | 20% | 54 |
| Unable to evaluate | 6% | 17 |
| Left blank | 9% | 23 |
| | 100% | 270 |



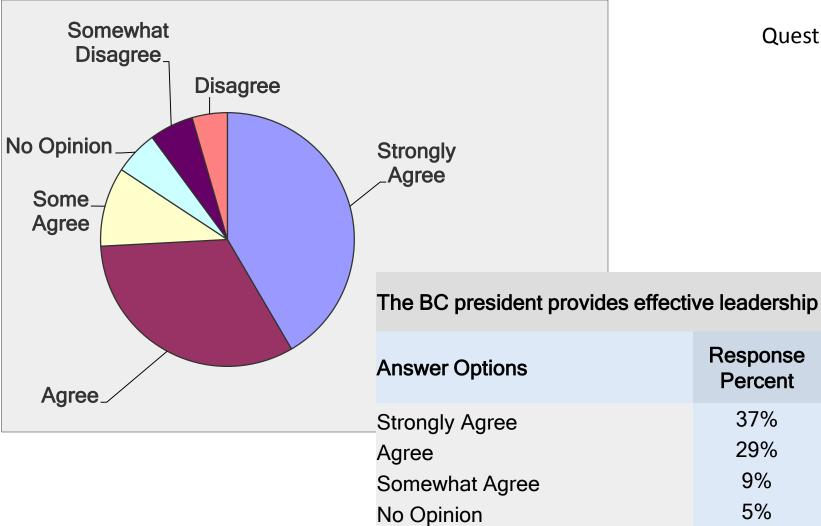
Response Count





The centralization of the Institutional Research function at the District Office ensures that the college receives "effective and adequate district/system provided services to support" the college in achieving its mission.

| Answer Options | Response Percent | Response Count |
|--------------------|---------------------|-------------------|
| Strongly agree | 9% | 24 |
| Agree | 19% | 52 |
| Neutral | 15% | 40 |
| Disagree | 13% | 35 |
| Strongly disagree | 11% | 31 |
| Unable to evaluate | 23% | 63 |
| Left blank | 9% | 25 |
| | 100% | 270 |



Somewhat Disagree

Disagree

Left blank

Question 13

Response

Count

101

77

25

13

14

10

30

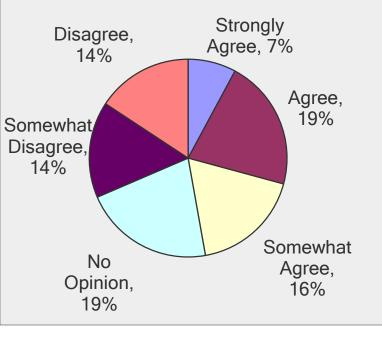
270

5%

4%

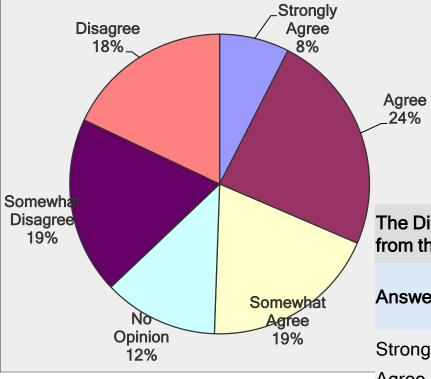
11%

100%



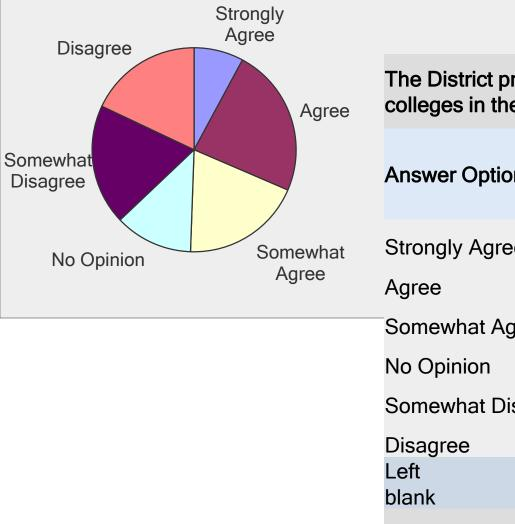
The District clearly delineates the operational responsibilities and functions of the District from those of the College.

| Answer Options | Response Percent | Response Count |
|-------------------|------------------|----------------|
| | 7% | 19 |
| Strongly Agree | | |
| Agree | 19% | 51 |
| Somewhat Agree | 16% | 42 |
| No Opinion | 19% | 52 |
| Somewhat Disagree | 14% | 39 |
| Disagree | 14% | 37 |
| Left blank | 11% | 30 |
| | 100% | 270 |



The District clearly delineates the operational functions of the District from those of the colleges.

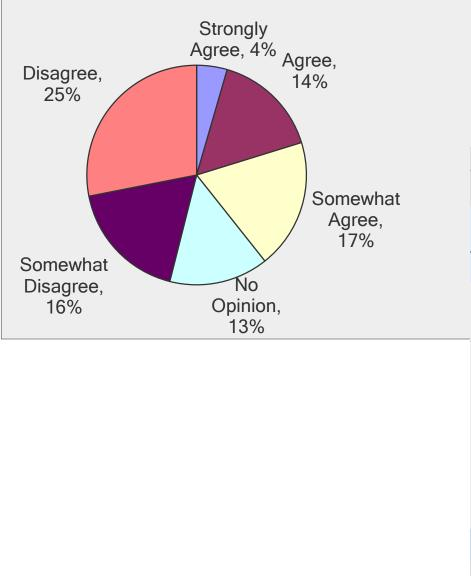
| Answer Options | Response Percent | Response Count |
|-------------------|---------------------|-------------------|
| Strongly Agree | 6% | 16 |
| Agree | 19% | 51 |
| Somewhat Agree | 20% | 55 |
| No Opinion | 21% | 57 |
| Somewhat Disagree | 11% | 31 |
| Disagree | 11% | 30 |
| Left blank | 11% | 30 |
| | 100% | 270 |



The District provides effective services that support the colleges in their missions and functions.

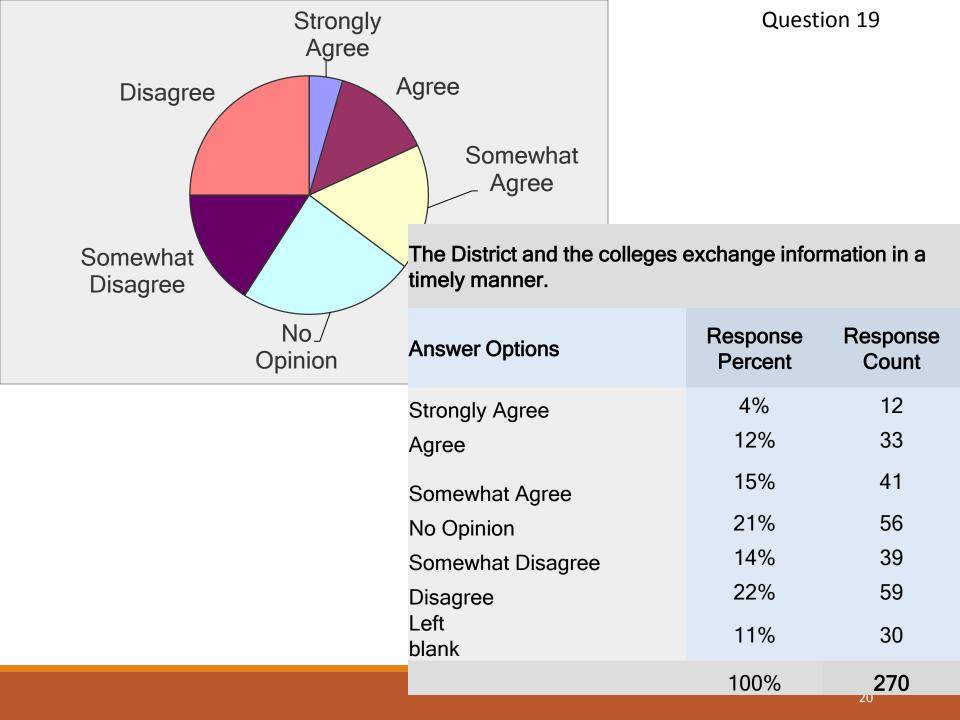
| Answer Options | Response Percent | Response Count |
|-------------------|---------------------|-------------------|
| Strongly Agree | 7% | 19 |
| Agree | 21% | 56 |
| Somewhat Agree | 17% | 47 |
| No Opinion | 11% | 30 |
| Somewhat Disagree | 17% | 45 |
| Disagree | 16% | 43 |
| Left blank | 11% | 30 |
| | 100% | 270 |

| Strongly Agree Agree | | Question 17 | 7 |
|----------------------------|---|----------------------------|-------------------|
| Somewhat Disagree | The Kern Community Col expenditures. | llege District effectively | controls its |
| No Opinion Somewhat | Answer Options | Response Percent | Response Count |
| Agree | Strongly Agree | 10% | 28 |
| | Agree | 18% | 48 |
| | Somewhat Agree | 17% | 47 |
| | No Opinion | 15% | 41 |
| | Somewhat Disagree | 11% | 29 |
| | Disagree | 17% | 47 |
| | Left blank | 11% | 30 |
| | | 100% | 270 |

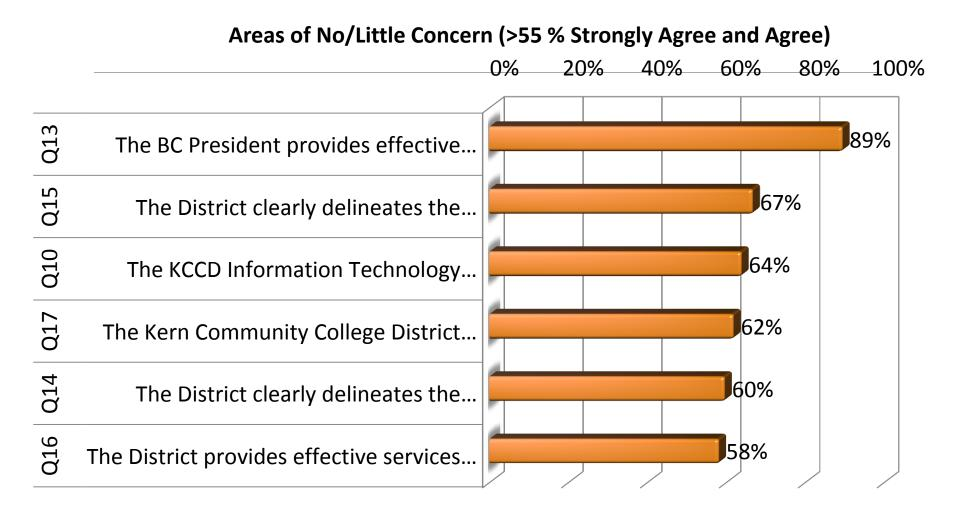


The District and colleges effectively communicate.

| Answer Options | Response Percent | Response Count |
|-------------------|---------------------|-------------------|
| Strongly Agree | 4% | 11 |
| Agree | 14% | 39 |
| Somewhat Agree | 17% | 45 |
| No Opinion | 13% | 35 |
| Somewhat Disagree | 16% | 42 |
| Disagree | 25% | 68 |
| Left blank | 11% | 30 |
| | | |
| | 100% | 270 |



Areas of No/Little concern



Areas of Concern

Areas of Concern (>35% Strongly Disagree and Disagree)

| | | 0% | 20% | 40% | 60% |
|-----|--|----|-----|-----|-----|
| Q18 | The District and colleges effectively communicate. | | | | 54% |
| Q19 | The District and the colleges exchange information in a timely manner. | | | | 53% |
| 60 | The KCCD Human Resources ensures that the College receives | | | 43% | |
| Q16 | The District provides effective services that support the colleges | | | 42% | |
| Q14 | The District clearly delineates the operational responsibilities and | | | 40% | |
| Q17 | The Kern Community College District effectively controls its expenditures. | | | 38% | |
| Q12 | The centralization of the Institutional Research function at the | | | 36% | |