Bakersfield College Accreditation Survey 2017

BAKERSFIELD COLLEGE

Data Coaches: Julian West, Hal Mendoza, Michael McClenic, Pedro Ramirez, Janet Fulks, David Buitron (analyst) Prepared October 16, 2017

- 2017 Survey used same questions as 2014
- Questions extracted from Accreditation Standard language (Standard IV)
- Survey developed by shared governance process
- Some problems with scales on questions Need to redo entire survey next time
- 59% of 2017 respondents served on committees a 6% increase over 2014 respondents
- Broader representation from Delano and Online
- Comments were excluded if they referenced a person
- Comments were copied EXACTLY as they were entered

Accreditation Survey 2017 Introductory Summary

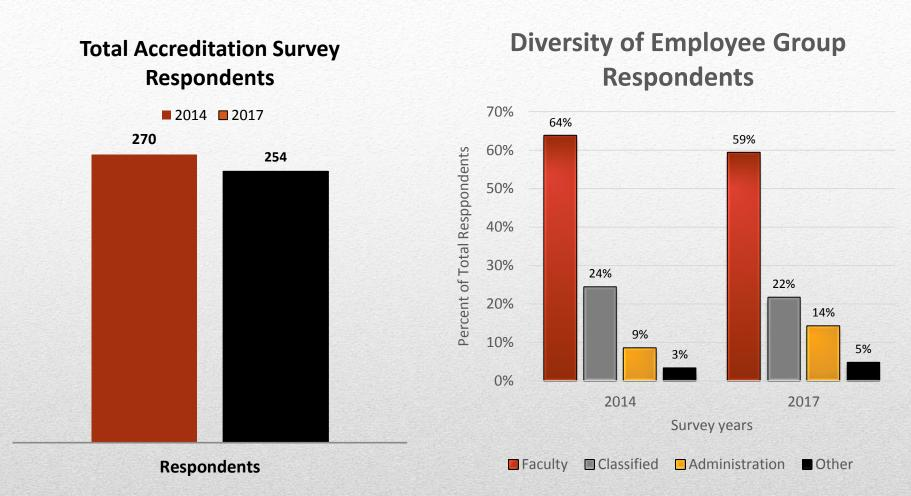
Questions Highlighted

- Greatest agree showing support
- Greatest disagree showing need for improvement
- Greatest change since
 2014 improvement or
 decline

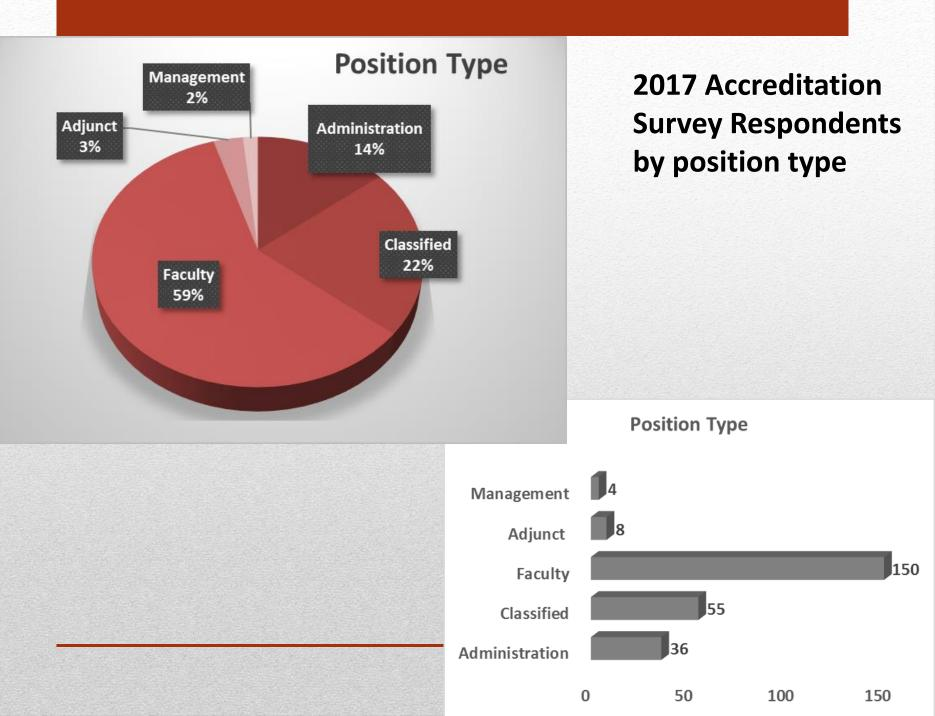
Disaggregated Data

- Type of employee (faculty, admin, classified)
- Time of Employment at BC
- Participation in committees
- Primary work location

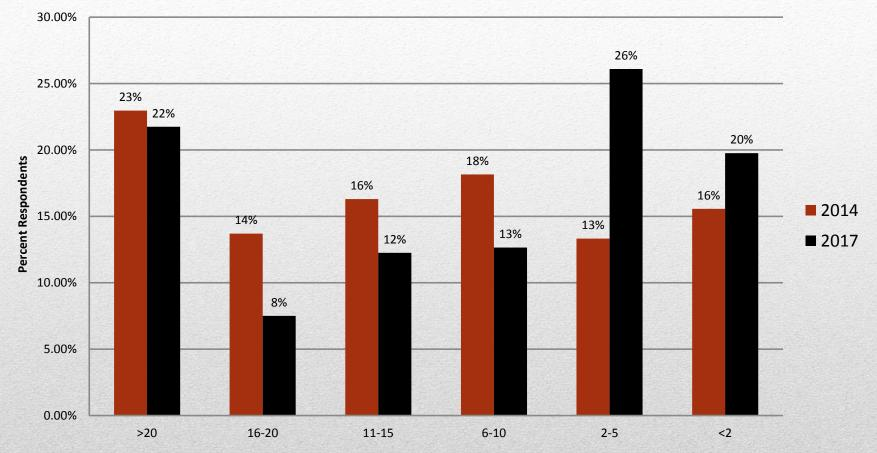
Accreditation Survey 2017 Introductory Summary



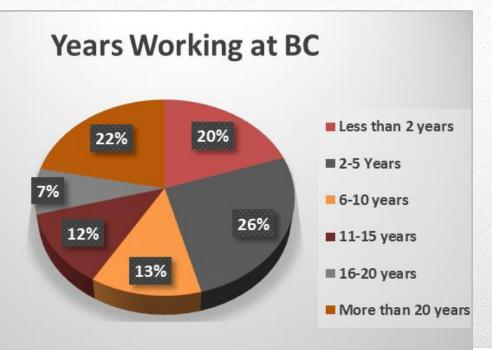
Overall Response Demographics comparing 2014 and 2017 responses



Years of Employment at BC

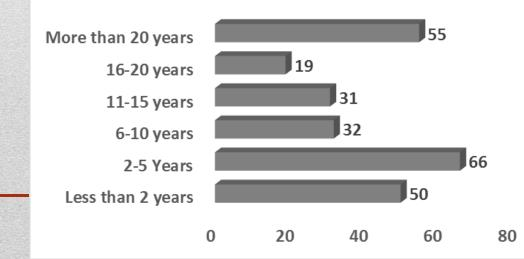


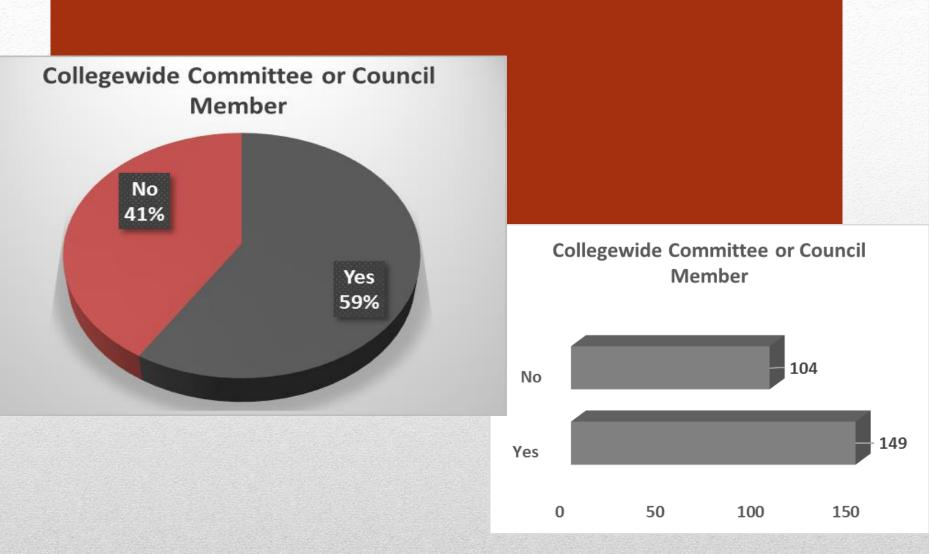
Overall Response Demographics



2017 Accreditation Survey Respondents

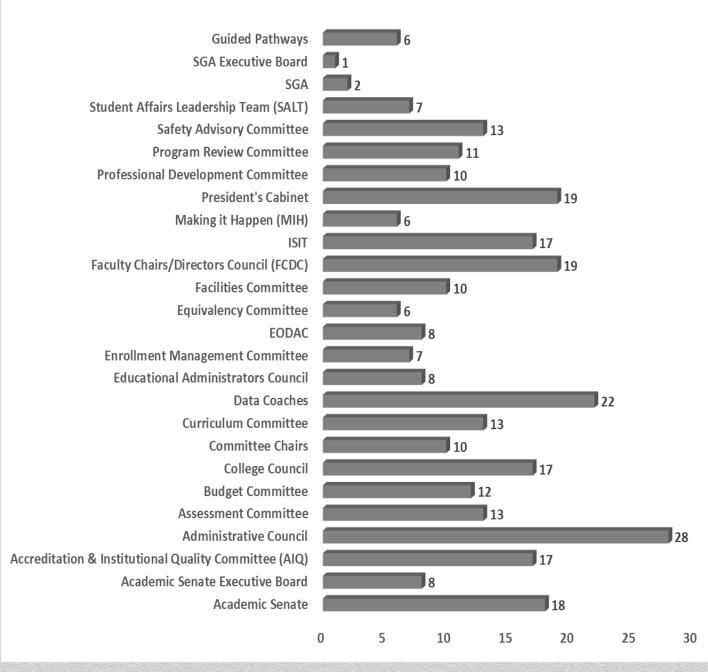
Years Working at BC





2017 Accreditation Survey Respondents

Currently Serving in Committee(s)



2017 Accreditation Survey Respondents

Beginning to Analyze the Surveys Questions 6-12

ongly Disagree, 2=Disagree, 3=Agree, 4=Strongly Agree 2017 Survey				2014 Surv		Change	
1-4 scale		participan Mean		Values	participan Mean		
Q6 The KCCD Chancellor's Office ensures that the college receives "effective and adequate district/system provided services to support the college in achieving its mission."	539	197	2.736	463	175	2.646	0.09
Q7 The KCCD Educational Services ensures that the college receives "effective and adequate district/system provided services to support the college in achieving its mission."	480		2.807			2.643	
Q8 The KCCD Business Services office ensures that the college receives "effective and adequate district/system provided services to support the college in achieving its mission."	452	180	2.511	428	155	2.761	(-0.25)
Q9 The KCCD Human Resources Services ensure that the college receives "effective and adequate district/system provided services to support the college in achieving its mission."	529	202	2.619	427	185	2.308	0.311
Q10 KCCD Information Technology services ensure that the college receives "effective and adequate district/system provided services to support the college in achieving its mission."	563	197	2.858	582	199	2.925	(-0.067)
Q11 KCCD Facilities Services ensures that the college receives "effective and adequate district/system provided services to support the college in achieving its mission."	470	166	2.831	451	162	2.784	0.047
Q12 The centralization of the Institutional Research function at the District Office ensures that the college receives "effective and adequate district/system provided services to support" the college in achieving its							
mission	360	137	2.628	353	142	2.486	0.142

<u>1-4 Scale Range for Means</u>: 1-2.49 = Not in Agreement; 2.5-2.99 = Some Agreement; 3-4 = In Agreement Red indicates areas of most disagreement and Green areas of Agreement; HR went from red to green

Beginning to Analyze the Surveys Questions 13-19

1=Disagree, 2=Somewhat Disagree, 3=Somewhat Agree, 4=Agree, 5=Strongly Agree	2017 Survey			2014 Survey			
1-5 scale	Values	participar	Mean	Values	participan	Mean	
Q13 The BC president provides effective leadership	835	201	4.154	926	227	4.079	0.075
Q14 The District clearly delineates the operational responsibilities and functions of the District from those of the College.	495	160	3.094	540	188	2.872	0.222
Q15 The District clearly delineates the operational functions of the District from those of the colleges.	473	156	3.032	541	183	2.956	0.076
Q16 The District provides effective services that support the colleges in their missions and functions.	534	174	3.069	593	210	2.824	0.245
Q17 The Kern Community College District effectively controls its expenditures.	448	158	2.835	578	199	2.905	(-0.07)
Q18 The District and colleges effectively communicate.	421	167	2.521	498	205	2.429	0.092
Q19 The District and the colleges exchange information in a timely manner.	396	147	2.694	452	184	2.457	0.237

<u>1-5 Scale Range for Means</u>: 1-2.99 = Not in Agreement; 3-3.99 = Some Agreement; 4-5 = In Agreement Red indicates areas of most Disagreement and Green areas of Agreement

Perceived Areas of Strength

Q13 - The BC president provides effective leadership.

Highest level of agreement in 2014 and 2017 with some slight improvement. "Most agreeable statement"

2017 Survey Average Response: 4.154 2014 Survey Average Response: 4.079

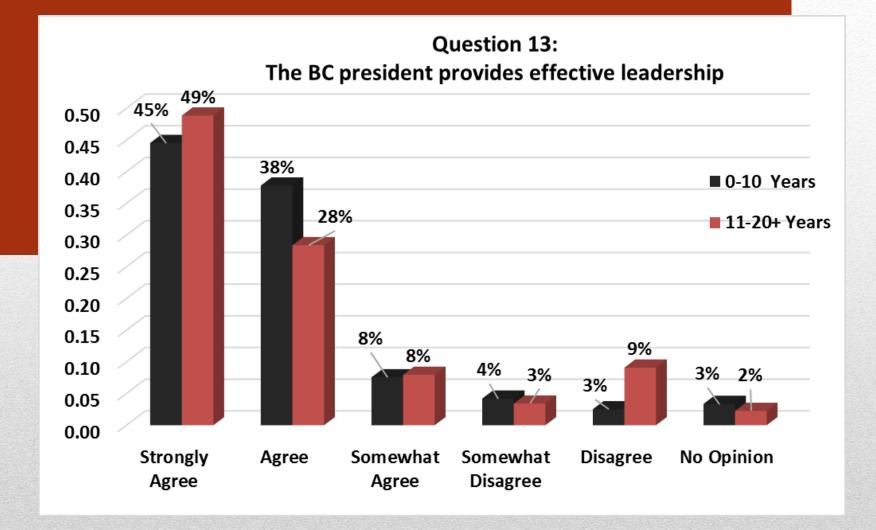
Negative Comments

- Her time is stretched thin with not enough strategic thinking
- The President's personal agenda has crippled the effectiveness of programs, employees and services by distracting personnel from hired task for her personal gain.
- Too many initiatives, too much work for low level people
- She has a lot of ideas, but sometimes there are too many of them.
- The college feels schizophrenic.

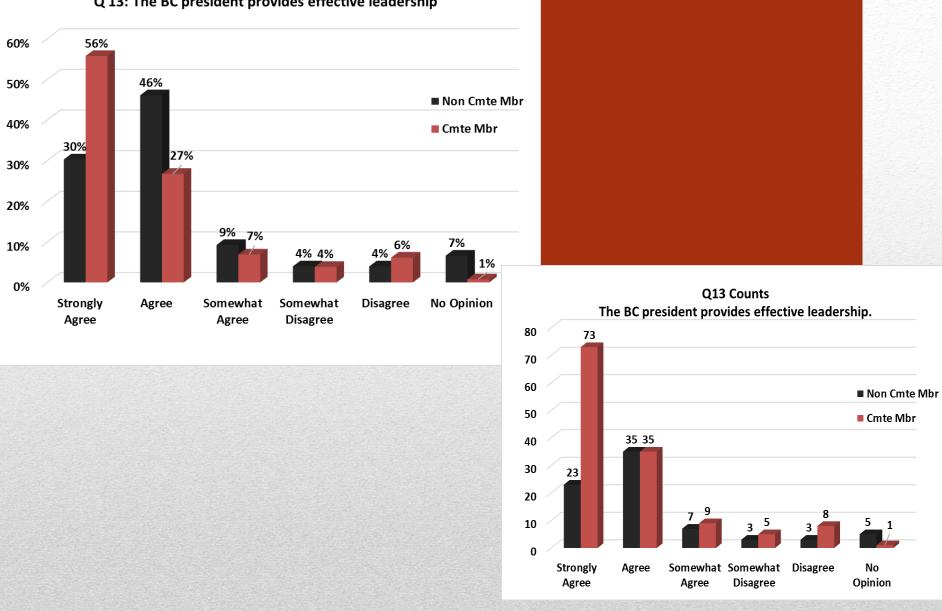
Positive Comments

- Amazing leadership. Leads by example. BC is leading the nation.
- Bakersfield College has kept a focus on • student success, innovation and financial stability under the leadership of Sonya Christian
- Best President EVER •
- Dr. Christen has put BC on the national • map. Her relentless efforts have shined on our programs. Our community and students have a greater perception of our institution. We are not the "High School on a Hill". I have videos of my student's testimonies of how proud they are to be here and how they belong on this campus. I am extremely proud to be a Renegade!

1-4 Scale Range for Means: 1-2.49 = Not in Agreement; 2.5-2.99 = Some Agreement; 3-4 = In Agreement Red indicates areas of most disagreement and Green areas of Agreement; HR went from red to green



0-10 Years: 29 skipped 11-20+ Years: 17 skipped



Non-cmte mbr: 21 skipped Cmte mbr: 25 skipped

Q 13: The BC president provides effective leadership

Q 10 - KCCD Information Technology services ensure that the college receives "effective and adequate district/system provided services to support the college in achieving its mission."

This statement was most agreeable in both 2014 and 2017, had some insignificant decrease."Most agreeable statement"2017 Survey Average Response: 2.858

2014 Survey Average Response: 2.925

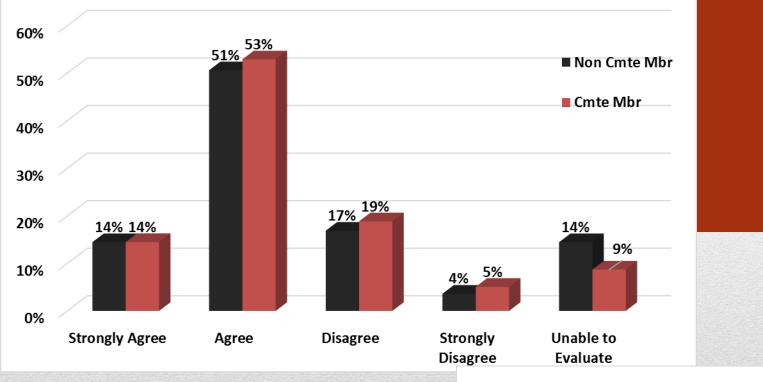
Negative Comments

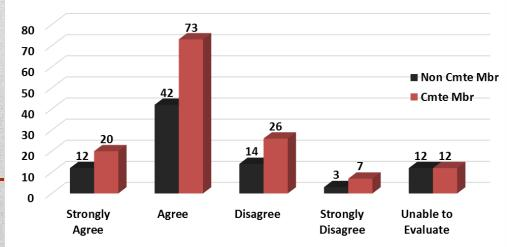
- Software programs don't integrate with Banner
- Barriers upon barriers
- Delano IT staff onsite once a week
- Process & policy changes not communicated
- Inadequate IT resources for faculty
- IT support is poor
- Need 21st century technology in classrooms
- Need to be less obstructive on software purchases
- Get input from end-users
- Requests often ignored
- Lack of adequate IT resources for classroom

Positive Comments

- BC team has gone above & beyond
- Great people to work with
- Helpful & efficient
- IT group at BC is effective
- They are helpful and efficient whenever I reach out for assistance.
- IT people are responsive, knowledgeable & helpful
- District IT works closely with the colleges to keep our systems operating smoothly
- We receive a newsletter from the District Office I.T. Department regularly

<u>1-4 Scale Range for Means</u>: 1-2.49 = Not in Agreement; 2.5-2.99 = Some Agreement; 3-4 = In Agreement Red indicates areas of most disagreement and Green areas of Agreement; HR went from red to green 10 KCCD Information Technology services ensure that the college receives "effective and adequate district/system provided services to support the college in achieving its mission."





Most Improved Perceptions

Q9 - The KCCD Human Resources Services ensure that the college receives "effective and adequate district/system provided services to support the college in achieving its mission."

This statement was the least agreeable in 2014 but had the highest improvement in agreement in 2017 - "Most improved agreement with statement"

2017 Survey Average Response: 2.619 2014 Survey Average Response: 2.308

Negative Comments

- Dysfunctional service with long dirty laundry list
- Extreme delays in hiring process
- HR is a giant Black Hole
- Discriminates against people
- Policy & process changes not received
- Need to improve communications
- Lack of leadership
- District doesn't serve as advocate for employees
- Improve on-boarding process
- Slow & inflexible

Positive Comments

- Service is much improved
- Excellent job this last year processing new hires
- HR director at BC is wonderful
- Receive regular, timely E-mails about changes
- HR staff on BC campus very willing to provide support
- Agree campus KCCD HR is responsive and effective.
- BC just hired 55 faculty and many classified staff in 2016-2017

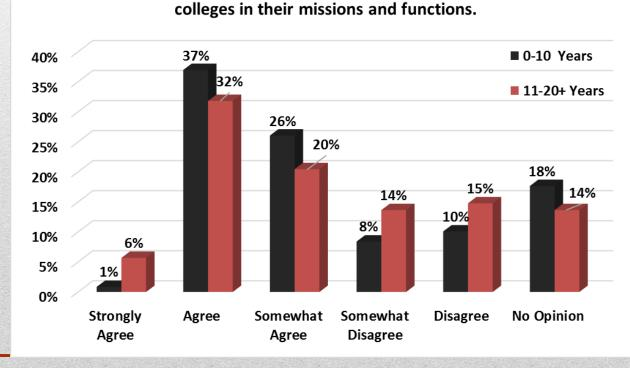
<u>1-4 Scale Range for Means</u>: 1-2.49 = Not in Agreement; 2.5-2.99 = Some Agreement; 3-4 = In Agreement Red indicates areas of most disagreement and Green areas of Agreement; HR went from red to green

Q 16 - The District provides effective services that support the colleges in their missions and functions.

This statement improved most in agreement from 2014 to 2017. "Most improved agreement with statement"

2017 Survey Average Response: 3.069 2014 Survey Average Response: 2.824

No Comments Disaggregated by Years employed



Q 16: The District provides effective services that support the

<u>1-5 Scale Range for Means</u>: 1-2.99 = Not in Agreement; 3-3.99 = Some Agreement; 4-5 = In Agreement Red indicates areas of most Disagreement and Green areas of Agreement

Perceived Areas of Weakness

Q18 - The District and colleges effectively communicate.

This statement was the least agreeable in 2014 and 2017 with some slight improvement. "Least agreeable statement"

2017 Survey Average Response: 2.521 2014 Survey Average Response: 2.429

Negative Comments

- Changes are made and not shared with others that are impacted in a timely fashion
- It's at DO that processes slow down
- District doesn't consult the college on major projects
- No communication within or between departments
- Too many E-mails; Early Alert doesn't work
- Depends on the area.

Positive Comments

- Communication is improving under the new Chancellor
- Under the new Chancellor's leadership, communication and the provision of effective services are improving
- It's improving from a year ago, but still has a ways to go
- The communication seems to be improving

<u>1-5 Scale Range for Means</u>: 1-2.99 = Not in Agreement; 3-3.99 = Some Agreement; 4-5 = In Agreement Red indicates areas of most Disagreement and Green areas of Agreement Q8- The KCCD Business Services office ensures that the college receives "effective and adequate district/system provided services to support the college in achieving its mission."

This statement had the highest decrease in agreement and now is the least agreeable "Least agreeable statement" (most comments (41); most negative)

Negative Comments

- Absolutely not. Quietly starved college by withhold growth money
- Micro manages college
- Broken systems that they appear unwilling to acknowledge or fix. Customer service & support lacking
- An absolute disaster
- Cumbersome & restrictive processes & procedures
- Decisions made without informing impacted personnel
- Gross misallocation of funds
- Huge barrier for getting timely financial information
- Dysfunctional in operations
- Poor communication

2017 Survey Average Response: 2.511

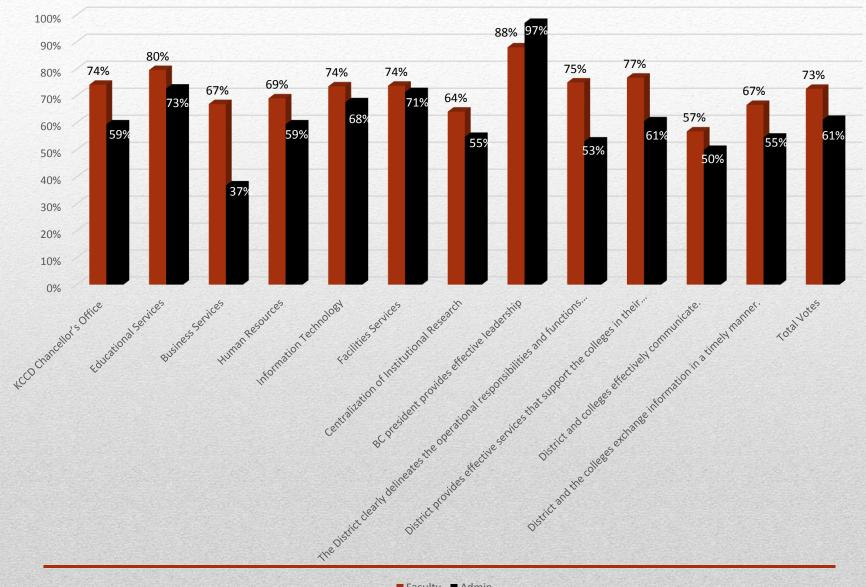
2014 Survey Average Response: 2.761

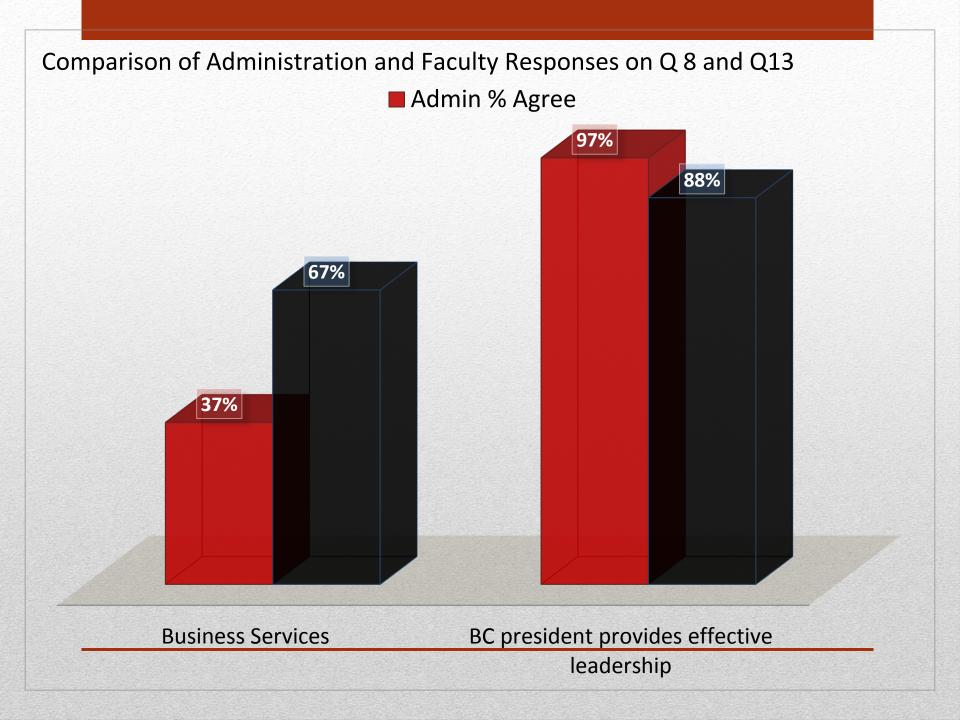
Positive Comments

- Business Services on the main campus is very helpful.
- It seems they try the best they can
- Has improved recently
- They are great helping with purchasing, but don't give us access to see what income we are bringing in and don't take the cost of our time to fulfill some pretty rigid requirements where there should be more flexibility.

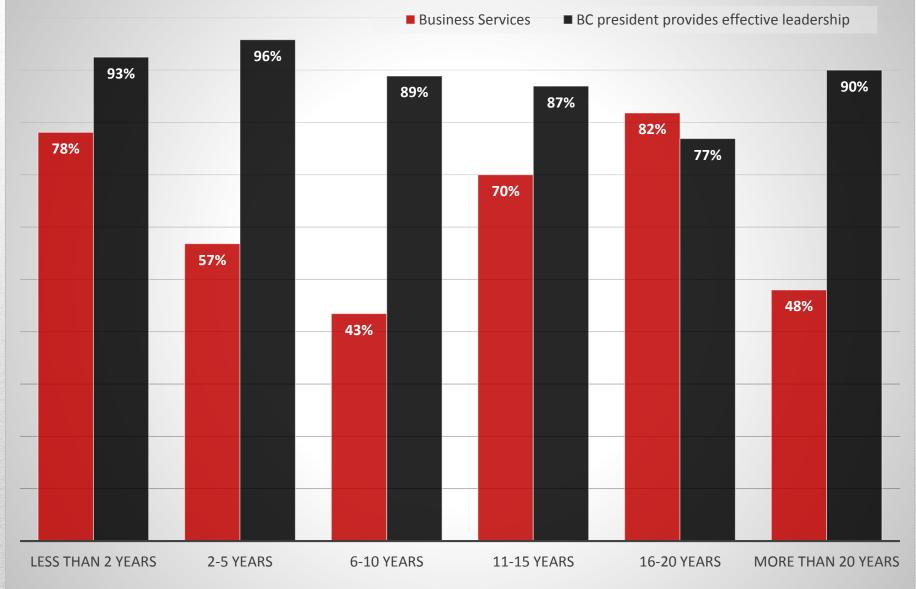
<u>1-4 Scale Range for Means</u>: 1-2.49 = Not in Agreement; 2.5-2.99 = Some Agreement; 3-4 = In Agreement Red indicates areas of most disagreement and Green areas of Agreement; HR went from red to green

2017 Faculty vs Admin %Agree for each question

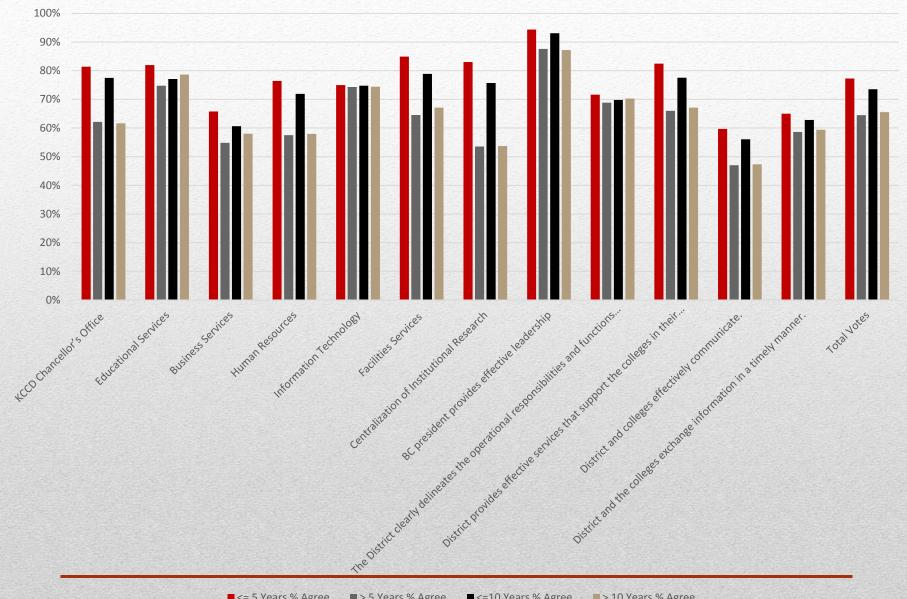




2017 Years at BC vs %Agreement on Questions 8 and 13



Years at BC Vs Questions %Agree



- Overall, the response rate for each question declined from 2014 to 2017.
- Skipped questions increased from 11% in 2014 to 18% in 2017
- Many questions and selections need to be updated
- Should complete annually

Re-distribute Fall 2018 Need to address survey fatigue and create a new survey



- We have the data cut in every which way (location, employee position, years at work)
- We will make all analyses available
- We incorporated Senate suggestions:
 - Changed Colors on slides and graphics
 - Removed color coding on values
 - Tried to even number of comments & color coded Green and Red
 - Comments made font same size
 - Disaggregated more data
 - Concentrated on used 0-5 years and >5 years

Questions? Suggestions?